

#### **Product Summary**

BV <sub>DSS</sub>	R <sub>DS(ON)</sub>	I <sub>D</sub> TA = +25°C
100V	6.0Ω @ V <sub>GS</sub> = 10V	0.17A

# Description and Applications

These N-Channel enhancement mode field effect transistors are produced using Diodes Incorporated's proprietary, high density and advanced trench technology. These products have been designed to minimize on-state resistance while providing rugged, reliable and fast switching performance. These products are particularly suited for low voltage, low current applications such as:

- Small Servo Motor Control
- Power MOSFET Gate Drivers
- Switching Applications

#### **Features and Benefits**

- Low Gate Threshold Voltage
- Low Input Capacitance
- Fast Switching Speed
- Low Input/Output Leakage
- High Drain-Source Voltage Rating
- Totally Lead-Free & Fully RoHS Compliant (Notes 1 & 2)
- Halogen and Antimony Free. "Green" Device (Note 3)
- For automotive applications requiring specific change control (i.e.: parts qualified to AEC-Q100/101/200, PPAP capable, and manufactured in IATF 16949 certified facilities), please refer to the related automotive grade (Q-suffix) part. A listing can be found at

https://www.diodes.com/products/automotive/automotiveproducts/.

This part is qualified to JEDEC standards (as references in AEC-Q) for High Reliability. https://www.diodes.com/guality/product-definitions/

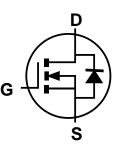
## **Mechanical Data**

- Case: SOT23
- Case Material: Molded Plastic. UL Flammability Classification Rating 94V-0
- Moisture Sensitivity: Level 1 per J-STD-020
- Terminals: Matte Tin Finish Annealed over Alloy 42 Leadframe (Lead Free Plating). Solderable per MIL-STD-202, Method 208 3
- Terminal Connections: See Diagram
- Weight: 0.008 grams (Approximate)

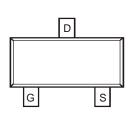


SOT23

Top View



Equivalent Circuit



Top View

### Ordering Information (Note 4)

Part Number	Case	Packaging
BSS123-7-F	SOT23	3,000/Tape & Reel
BSS123-13-F	SOT23	10,000/Tape & Reel

Notes: 1. No purposely added lead. Fully EU Directive 2002/95/EC (RoHS), 2011/65/EU (RoHS 2) & 2015/863/EU (RoHS 3) compliant.

3. Halogen- and Antimony-free "Green" products are defined as those which contain <900ppm bromine, <900ppm chlorine (<1500ppm total Br + Cl) and <1000ppm antimony compounds.

4. For packaging details, go to our website at https://www.diodes.com/design/support/packaging/diodes-packaging/.

See https://www.diodes.com/quality/lead-free/ for more information about Diodes Incorporated's definitions of Halogen- and Antimony-free, "Green" and Lead-free.





K23 = Product Type Marking Code YM = Date Code Marking Y or  $\overline{Y}$  = Year (ex: I = 2021) M = Month (ex: 9 = September)

#### Date Code Key

Year	2002		2021	2022	2023	2024	2025	2026	2027	2028	2029	2030
Code	0		I	J	K	L	М	N	0	Р	R	S
Month	Jan	Feb	Mar	Apr	Мау	Jun	Jul	Aug	Sep	Oct	Nov	Dec

#### Maximum Ratings (@TA = +25°C, unless otherwise specified.)

Characteristic	Symbol	Value	Unit	
Drain-Source Voltage		V <sub>DSS</sub>	100	V
Gate-Source Voltage	Continuous	Vgss	±20	V
	Continuous	lo	0.17	٨
Continuous Drain Current (Note 5) V <sub>GS</sub> = 10V	Pulsed	IDM	0.68	A

## Thermal Characteristics (@T<sub>A</sub> = +25°C, unless otherwise specified.)

Characteristic	Symbol	Max	Unit
Power Dissipation (Note 5)	PD	300	mW
Thermal Resistance, Junction to Ambient $@T_A = +25^{\circ}C$ (Note 5)	Reja	417	°C/W
Operating and Storage Temperature Range	TJ, TSTG	-55 to +150	°C

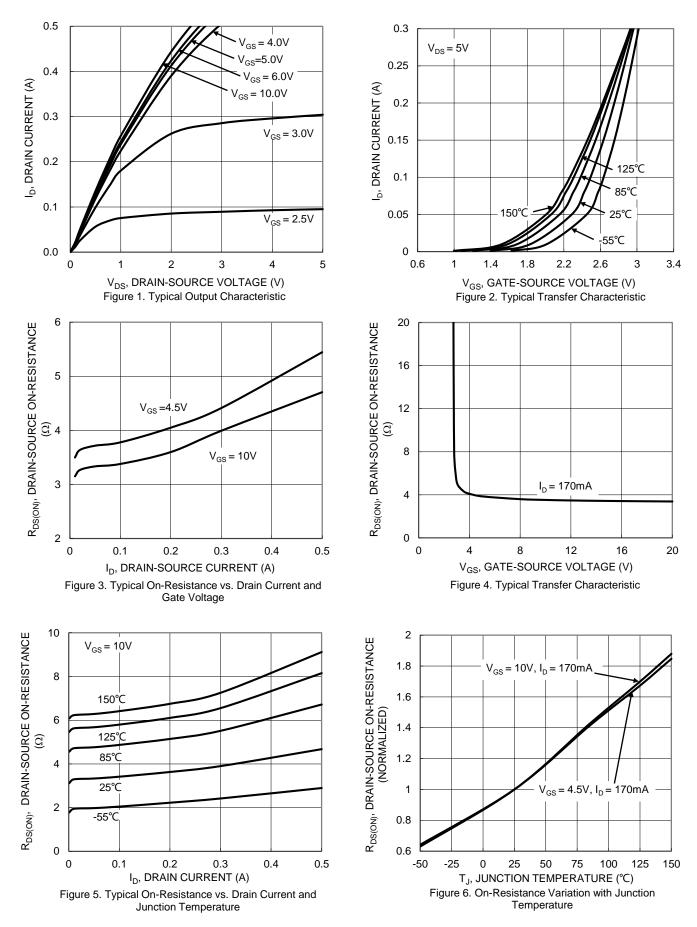
#### Electrical Characteristics (@T<sub>A</sub> = +25°C, unless otherwise specified.)

Characteristic	Symbol	Min	Тур	Max	Unit	Test Condition
OFF CHARACTERISTICS (Note 6)						
Drain-Source Breakdown Voltage	BVDSS	100	—	_	V	Vgs = 0V, Ip = 250µA
		—	_	0.1	μA	V <sub>DS</sub> = 100V, V <sub>GS</sub> = 0V
Zero Gate Voltage Drain Current	IDSS	_	_	30	μΑ	V <sub>DS</sub> = 100V, V <sub>GS</sub> = 0V @ T <sub>A</sub> = +150°C (Note 7)
		_		10	nA	$V_{DS} = 20V, V_{GS} = 0V$
Gate-Source Leakage, Forward	IGSSF	_		50	nA	$V_{GS} = 20V, V_{DS} = 0V$
ON CHARACTERISTICS (Note 6)						
Gate Threshold Voltage	VGS(TH)	0.8	1.4	2.0	V	$V_{DS} = V_{GS}, I_D = 1mA$
Static Drain-Source On-Resistance	RDS(ON)	_	3.2	6.0	Ω	$V_{GS} = 10V, I_D = 0.17A$
Static Drain-Source On-Resistance			3.8	10		V <sub>GS</sub> = 4.5V, I <sub>D</sub> = 0.17A
Forward Transfer Admittance	<b>g</b> fs	80	370	_	ms	V <sub>DS</sub> =10V, I <sub>D</sub> = 0.17A, f = 1.0kHz
Diode Forward Voltage	V <sub>SD</sub>	—	0.84	1.3	V	$V_{GS} = 0V, I_{S} = 0.34A$
DYNAMIC CHARACTERISTICS (Note 7)						
Input Capacitance	Ciss	_	22	60		
Output Capacitance	Coss	_	3.5	15	pF	V <sub>DS</sub> = 25V, V <sub>GS</sub> = 0V, f = 1.0MHz
Reverse Transfer Capacitance	Crss	_	2.0	6		
SWITCHING CHARACTERISTICS (Note 7)						
Turn-On Delay Time	td(on)	—	_	8	ns	
Turn-On Rise Time	t <sub>R</sub>	_	—	8	ns	$V_{GS} = 10V, V_{DD} = 30V$
Turn-Off Delay Time	tD(OFF)	—	_	13	ns	$I_D = 0.28A, R_{GEN} = 50\Omega$
Turn-Off Fall Time	tF		—	16	ns	

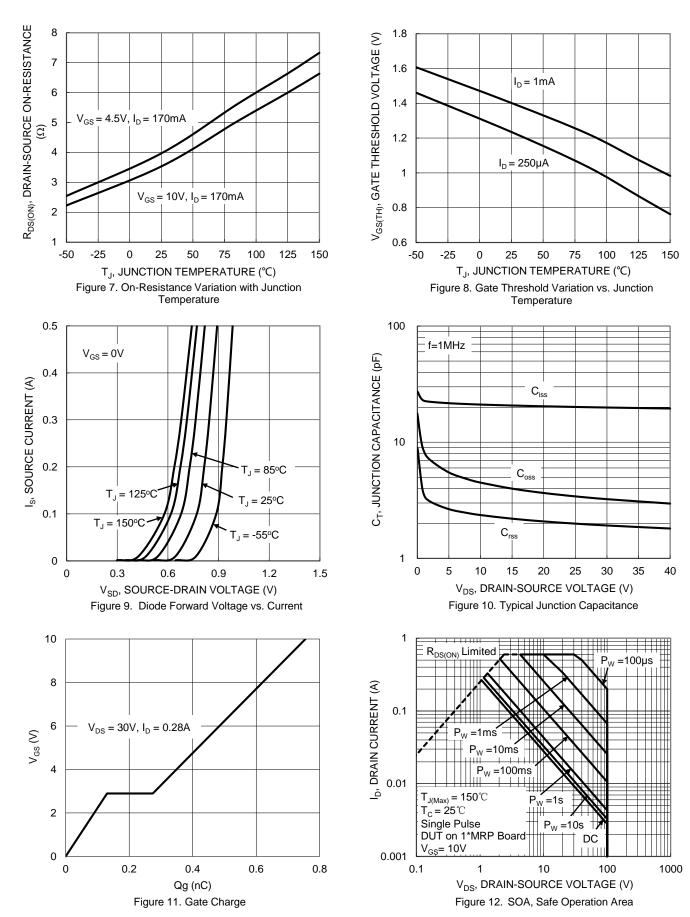
Notes: 5. Part mounted on FR-4 board with recommended pad layout, which can be found on our website at http://www.diodes.com/package-outlines.html. 6. Short duration pulse test used to minimize self-heating effect.

7. Guaranteed by design. Not subject to production testing.



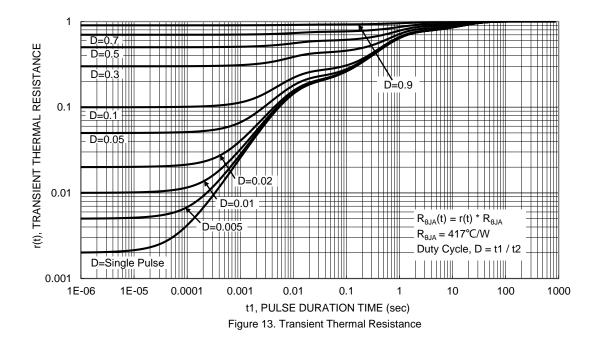






BSS123 Document number: DS30366 Rev. 22 - 2 January 2021 © Diodes Incorporated

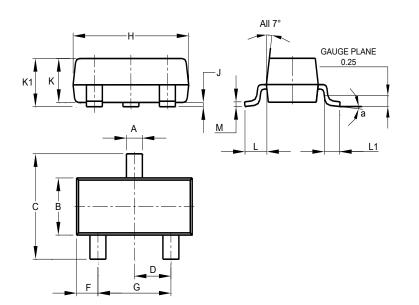






## **Package Outline Dimensions**

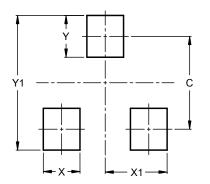
Please see http://www.diodes.com/package-outlines.html for the latest version.



SOT23							
Dim	Min	Max	Тур				
Α	0.37	0.51	0.40				
В	1.20	1.40	1.30				
с	2.30	2.50	2.40				
D	0.89	1.03	0.915				
F	0.45	0.60	0.535				
G	1.78	2.05	1.83				
Н	2.80	3.00	2.90				
J	0.013	0.10	0.05				
κ	0.890	1.00	0.975				
K1	0.903	1.10	1.025				
L	0.45	0.61	0.55				
L1	0.25	0.55	0.40				
М	0.085	0.150	0.110				
а	0°	8°					
All Dimensions in mm							

## **Suggested Pad Layout**

Please see http://www.diodes.com/package-outlines.html for the latest version.



SOT23

Dimensions	Value (in mm)			
С	2.0			
Х	0.8			
X1	1.35			
Y	0.9			
Y1	2.9			



#### **IMPORTANT NOTICE**

1. DIODES INCORPORATED AND ITS SUBSIDIARIES ("DIODES") MAKE NO WARRANTY OF ANY KIND, EXPRESS OR IMPLIED, WITH REGARDS TO ANY INFORMATION CONTAINED IN THIS DOCUMENT, INCLUDING, BUT NOT LIMITED TO, THE IMPLIED WARRANTIES OF MERCHANTABILITY, FITNESS FOR A PARTICULAR PURPOSE OR NON-INFRINGEMENT OF THIRD PARTY INTELLECTUAL PROPERTY RIGHTS (AND THEIR EQUIVALENTS UNDER THE LAWS OF ANY JURISDICTION).

2. The Information contained herein is for informational purpose only and is provided only to illustrate the operation of Diodes products described herein and application examples. Diodes does not assume any liability arising out of the application or use of this document or any product described herein. This document is intended for skilled and technically trained engineering customers and users who design with Diodes products. Diodes products may be used to facilitate safety-related applications; however, in all instances customers and users are responsible for (a) selecting the appropriate Diodes products for their applications, (b) evaluating the suitability of the Diodes products for their intended applications, (c) ensuring their applications, which incorporate Diodes products, comply the applicable legal and regulatory requirements as well as safety and functional-safety related standards, and (d) ensuring they design with appropriate safeguards (including testing, validation, quality control techniques, redundancy, malfunction prevention, and appropriate treatment for aging degradation) to minimize the risks associated with their applications.

3. Diodes assumes no liability for any application-related information, support, assistance or feedback that may be provided by Diodes from time to time. Any customer or user of this document or products described herein will assume all risks and liabilities associated with such use, and will hold Diodes and all companies whose products are represented herein or on Diodes' websites, harmless against all damages and liabilities.

4. Products described herein may be covered by one or more United States, international or foreign patents and pending patent applications. Product names and markings noted herein may also be covered by one or more United States, international or foreign trademarks and trademark applications. Diodes does not convey any license under any of its intellectual property rights or the rights of any third parties (including third parties whose products and services may be described in this document or on Diodes' website) under this document.

5. products provided subject to Diodes' Standard Terms and Conditions of Sale Diodes are (https://www.diodes.com/about/company/terms-and-conditions/terms-and-conditions-of-sales/) or other applicable terms. This document does not alter or expand the applicable warranties provided by Diodes. Diodes does not warrant or accept any liability whatsoever in respect of any products purchased through unauthorized sales channel.

6. Diodes products and technology may not be used for or incorporated into any products or systems whose manufacture, use or sale is prohibited under any applicable laws and regulations. Should customers or users use Diodes products in contravention of any applicable laws or regulations, or for any unintended or unauthorized application, customers and users will (a) be solely responsible for any damages, losses or penalties arising in connection therewith or as a result thereof, and (b) indemnify and hold Diodes and its representatives and agents harmless against any and all claims, damages, expenses, and attorney fees arising out of, directly or indirectly, any claim relating to any noncompliance with the applicable laws and regulations, as well as any unintended or unauthorized application.

7. While efforts have been made to ensure the information contained in this document is accurate, complete and current, it may contain technical inaccuracies, omissions and typographical errors. Diodes does not warrant that information contained in this document is error-free and Diodes is under no obligation to update or otherwise correct this information. Notwithstanding the foregoing, Diodes reserves the right to make modifications, enhancements, improvements, corrections or other changes without further notice to this document and any product described herein. This document is written in English but may be translated into multiple languages for reference. Only the English version of this document is the final and determinative format released by Diodes.

8. Any unauthorized copying, modification, distribution, transmission, display or other use of this document (or any portion hereof) is prohibited. Diodes assumes no responsibility for any losses incurred by the customers or users or any third parties arising from any such unauthorized use.

Copyright © 2021 Diodes Incorporated

www.diodes.com