



### T8M10T800UB/T8M35T800UB

### TRIACS SILICON BIDIRECTIONAL THYRISTORS

### **Product Summary**

V <sub>DRM</sub> Vrrm	I <sub>T(RMS)</sub>	I <sub>GT</sub>	TJ
800V	8A	10mA 35mA	+125°C

# **Mechanical Data**

- Package: TO220AB
- Package Material: Molded Plastic, "Green" Molding Compound UL Flammability Classification Rating 94V-0
- Terminals: Finish Matte Tin Plated Leads, Solderable per MIL-STD-202, Method 208 (3)
- Weight: 2.08 grams (Approximate)

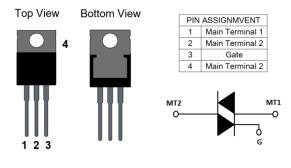
#### Features

- Glass Passivated for Voltage Ruggedness and Reliability
- High Voltage Capability
- High Junction Operating Temperature Capability
- Triggering in Three Quadrants Only
- Lead-Free Finish; RoHS Compliant (Notes 1 & 2)
- Halogen and Antimony Free. "Green" Device (Note 3)
- For automotive applications requiring specific change control (i.e. parts qualified to AEC-Q100/101/104/200, PPAP capable, and manufactured in IATF 16949 certified facilities), please <u>contact us</u> or your local Diodes representative. <u>https://www.diodes.com/quality/product-definitions/</u>

### Applications

- General-purpose motor controls
- Power control tools, electric drills, heating systems
- Home applications, fan controls, light dimmers, food processors, coffee machines

#### TO220AB (Type WX)



### Ordering Information (Note 4)

Part Number	Package	Packing		
Fart Number		Qty.	Carrier	
T8M10T800UB	TO220AB (Type WX)	50pcs	Tube	
T8M35T800UB	TO220AB (Type WX)	50pcs	Tube	

Notes:

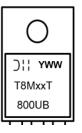
1. EU Directive 2002/95/EC (RoHS), 2011/65/EU (RoHS 2) & 2015/863/EU (RoHS 3) compliant. All applicable RoHS exemptions applied.

2. See https://www.diodes.com/quality/lead-free/ for more information about Diodes Incorporated's definitions of Halogen- and Antimony-free, "Green" and Lead-free.

3. Halogen- and Antimony-free "Green" products are defined as those which contain <900ppm bromine, <900ppm chlorine (<1500ppm total Br + Cl) and <1000ppm antimony compounds.

4. For packaging details, go to our website at https://www.diodes.com/design/support/packaging/diodes-packaging/.

### **Marking Information**



T8MxxT800UB = Product Type Marking Code (xx = 10 or 35)  $\bigcirc$ ::= Manufacturer's Code Marking Y = Last Digit of Year (ex: 3 = 2023) WW = Week Code (01 to 53)



#### **Maximum Ratings** (@T<sub>A</sub> = +25°C, unless otherwise specified.)

Characteristic	Test Conditions	Symbol	Value	Unit
Repetitive Peak Off-State Voltage	I <sub>DRM</sub> , I <sub>RRM</sub> = 5μA	V <sub>DRM</sub> Vrrm	800	V
RMS On-State Current	T <sub>J</sub> = +125°C	IT(RMS)	8	А
Non-Repetitive Surge Peak On-State	Full cycle, t = 20ms, f = 50Hz		55	^
Current	Full cycle, t = 16.7ms, f = 60Hz	ITSM	60	A
I <sup>2</sup> t Value for Fusing	tp = 10ms	l <sup>2</sup> t	15.1	A/µs
Rate of Rise of On-State Current	Vak = Vdrm	dl/dts	100	A/µs
Storage and Operating Junction Temp	erature	T <sub>STG</sub> , TJ	-40 to +125	°C

#### **ON Electrical Characteristics** (@T<sub>A</sub> = +25°C, unless otherwise specified.)

Characteristic	Test Condition	Symbol	T8M10T800UB Max	T8M35T800UB Max	Unit
On-State Voltage	IT = 8A, IGT = 70mA	VT	1.6	1.6	V
Gate Trigger Current	V <sub>AK</sub> = 12V, R <sub>L</sub> = 100Ω	IGT1 IGT2 IGT3	10	35	mA
Holding Current	V <sub>AK</sub> = 12V, R <sub>L</sub> = 100Ω, I <sub>GT</sub> = 70mA I <sub>T</sub> = 100mA	I <sub>H1</sub> Iнз	15	50	mA
Latching Current	V <sub>AK</sub> = 12V, R <sub>L</sub> = 100Ω, I <sub>GT</sub> = 70mA	IL1 IL1 IL3	25 40 25	50 80 50	mA
Gate Trigger Voltage	V <sub>AK</sub> = 12V, R <sub>L</sub> = 100Ω	Vgt1 Vgt2 Vgt3	1.5	1.5	v

### Dynamic Electrical Characteristics (@T<sub>J</sub> = +125°C, unless otherwise specified.)

Characteristic	Test Condition	Symbol	T8M10T800UB		T8M35T800UB		Unit
Characteristic	Test Condition		Max	Min	Max	Min	Unit
Rate of Rise of Off-State Voltage	$V_D = 536V$ , gate open $T_J = +125^{\circ}C$	dV/dt	40	—	2000	_	V/µs
Rate of Change of Commutating	Without snubber TJ = +125°C	(dl/dt) o	_	—	_	4.5	A/ms
Current	(dV/dt)c = 10V/µs T <sub>J</sub> = +125°C	(dl/dt)c	—	2.8	—	—	A/ms

# **OFF** Characteristics

Characteristic	Test Condition		Symbol	Max	Unit
Forward and Reverse Leakage		TJ = +25°C	I <sub>DRM</sub>	5	μA
Current	Gate open, rated VDRM and VRRM	$T_J = +125^{\circ}C$	Irrm	2	mA

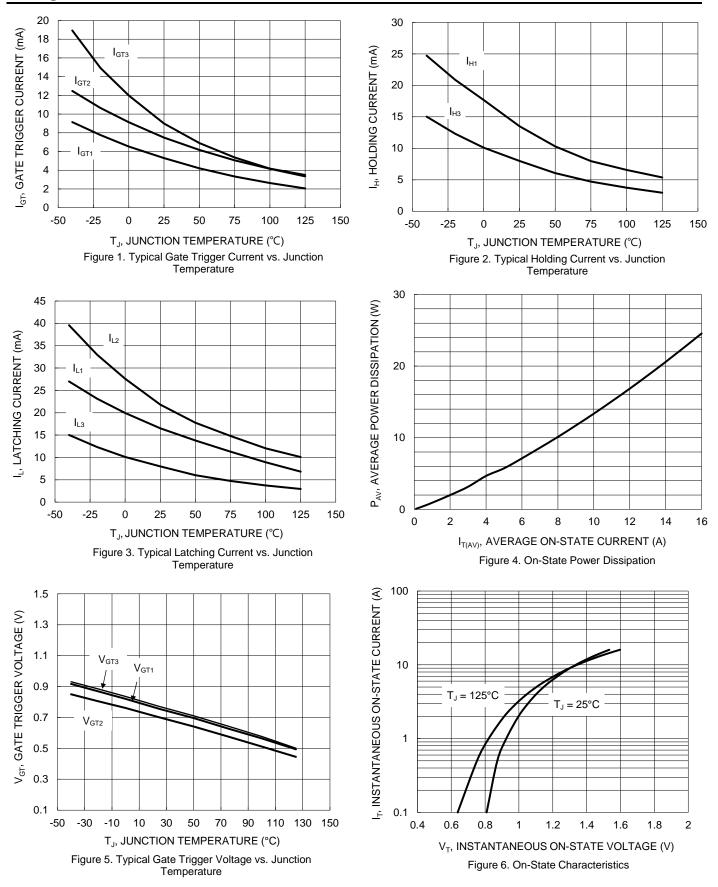
### **Thermal Characteristics**

Characteristic	Symbol	Тур	Unit
Thermal Resistance (Note 5)	Reja Rejc Rejl	10.5 1.9 1.7	°C/W

Note: 5. Thermal resistance junction to case, lead and ambient in accordance with JESD-51. Unit mounted on aluminum pad 45mm x 30mm x 24mm fin type heatsink.



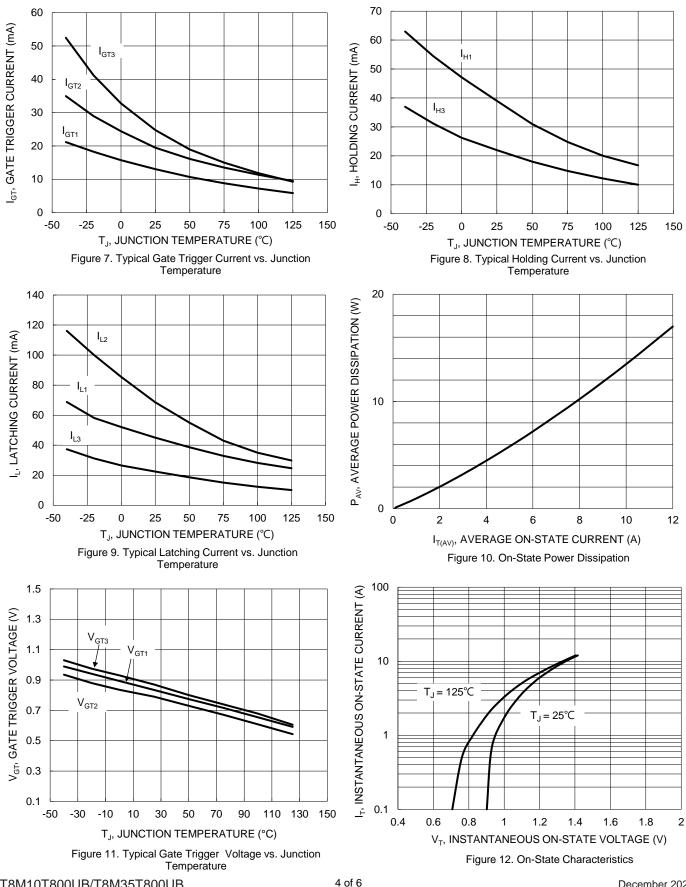
### Rating and Characteristic Curves – T8M10T800UB



T8M10T800UB/T8M35T800UB Document number: DS45507 Rev. 3 - 2



# Rating and Characteristic Curves – T8M35T800UB

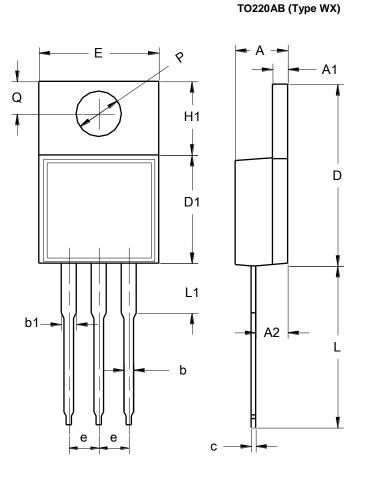


T8M10T800UB/T8M35T800UB Document number: DS45507 Rev. 3 - 2



### **Package Outline Dimensions**

Please see http://www.diodes.com/package-outlines.html for the latest version.



TO220AB (Type WX)				
Dim	Min	Max		
Α	3.56	4.83		
A1	1.14	1.40		
A2	2.03	2.92		
b	0.51	1.14		
b1	1.14	1.70		
С	0.30	0.64		
D	14.40	15.20		
D1	8.26	9.28		
Е	9.65	10.67		
е	2.29	2.79		
H1	5.84	6.86		
L	12.70	14.73		
L1		4.20		
PØ	3.53	4.09		
Q	2.54	3.43		
All Di	All Dimensions in mm			



#### IMPORTANT NOTICE

1. DIODES INCORPORATED (Diodes) AND ITS SUBSIDIARIES MAKE NO WARRANTY OF ANY KIND, EXPRESS OR IMPLIED, WITH REGARDS TO ANY INFORMATION CONTAINED IN THIS DOCUMENT, INCLUDING, BUT NOT LIMITED TO, THE IMPLIED WARRANTIES OF MERCHANTABILITY, FITNESS FOR A PARTICULAR PURPOSE OR NON-INFRINGEMENT OF THIRD PARTY INTELLECTUAL PROPERTY RIGHTS (AND THEIR EQUIVALENTS UNDER THE LAWS OF ANY JURISDICTION).

2. The Information contained herein is for informational purpose only and is provided only to illustrate the operation of Diodes' products described herein and application examples. Diodes does not assume any liability arising out of the application or use of this document or any product described herein. This document is intended for skilled and technically trained engineering customers and users who design with Diodes' products. Diodes' products may be used to facilitate safety-related applications; however, in all instances customers and users are responsible for (a) selecting the appropriate Diodes products for their applications, (b) evaluating the suitability of Diodes' products for their intended applications, (c) ensuring their applications, which incorporate Diodes' products, comply the applicable legal and regulatory requirements as well as safety and functional-safety related standards, and (d) ensuring they design with appropriate safeguards (including testing, validation, quality control techniques, redundancy, malfunction prevention, and appropriate treatment for aging degradation) to minimize the risks associated with their applications.

3. Diodes assumes no liability for any application-related information, support, assistance or feedback that may be provided by Diodes from time to time. Any customer or user of this document or products described herein will assume all risks and liabilities associated with such use, and will hold Diodes and all companies whose products are represented herein or on Diodes' websites, harmless against all damages and liabilities.

4. Products described herein may be covered by one or more United States, international or foreign patents and pending patent applications. Product names and markings noted herein may also be covered by one or more United States, international or foreign trademarks and trademark applications. Diodes does not convey any license under any of its intellectual property rights or the rights of any third parties (including third parties whose products and services may be described in this document or on Diodes' website) under this document.

5 Diodes' products are provided subject to Diodes' Standard Terms and Conditions of Sale (https://www.diodes.com/about/company/terms-and-conditions/terms-and-conditions-of-sales/) or other applicable terms. This document does not alter or expand the applicable warranties provided by Diodes. Diodes does not warrant or accept any liability whatsoever in respect of any products purchased through unauthorized sales channel.

6. Diodes' products and technology may not be used for or incorporated into any products or systems whose manufacture, use or sale is prohibited under any applicable laws and regulations. Should customers or users use Diodes' products in contravention of any applicable laws or regulations, or for any unintended or unauthorized application, customers and users will (a) be solely responsible for any damages, losses or penalties arising in connection therewith or as a result thereof, and (b) indemnify and hold Diodes and its representatives and agents harmless against any and all claims, damages, expenses, and attorney fees arising out of, directly or indirectly, any claim relating to any noncompliance with the applicable laws and regulations, as well as any unintended or unauthorized application.

7. While efforts have been made to ensure the information contained in this document is accurate, complete and current, it may contain technical inaccuracies, omissions and typographical errors. Diodes does not warrant that information contained in this document is error-free and Diodes is under no obligation to update or otherwise correct this information. Notwithstanding the foregoing, Diodes reserves the right to make modifications, enhancements, improvements, corrections or other changes without further notice to this document and any product described herein. This document is written in English but may be translated into multiple languages for reference. Only the English version of this document is the final and determinative format released by Diodes.

8. Any unauthorized copying, modification, distribution, transmission, display or other use of this document (or any portion hereof) is prohibited. Diodes assumes no responsibility for any losses incurred by the customers or users or any third parties arising from any such unauthorized use.

9. This Notice may be periodically updated with the most recent version available at <a href="https://www.diodes.com/about/company/terms-and-conditions/important-notice">https://www.diodes.com/about/company/terms-and-conditions/important-notice</a>

The Diodes logo is a registered trademark of Diodes Incorporated in the United States and other countries. All other trademarks are the property of their respective owners. © 2023 Diodes Incorporated. All Rights Reserved.

#### www.diodes.com