

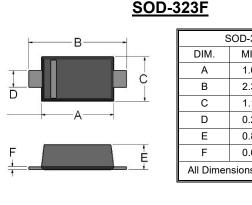
# MM3Z2V4CWF-MM3Z75VCWF(LS)

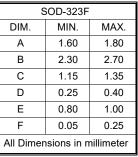
### SURFACE MOUNT ZENER DIODE

### **REVERSE VOLTAGE – 2.4 to 75 Volts POWER DISSIPATION – 0.2 Watts**

### FEATURES

- Wide Zener Voltage Range Selection, 2.4V to 75V
- Vz Tolerance Selection of ±5% (C Series)
- Flat Lead SOD-323F Plastic Package
- Surface Device Type Mounting
- Green Epoxy Molding Compound
- Matte Tin (Sn) Lead Finish
- Band Indicates Cathode
- Lead-Free Finish; RoHS Compliant (Notes 1 & 2)
- Halogen and Antimony Free. "Green" Device
  (Note 3)
- **MECHANICAL DATA**
- Package: SOD-323F Plastic





### Maximum Ratings & Thermal Characteristics @ T<sub>A</sub> = 25°C unless otherwise specified

Characteristic	Symbol	Value	Unit
Power Dissipation	PD	200	mW
Storage Temperature Range	Tstg	-65 to +150	°C
Operating Temperature Range	TJ	-65 to +150	°C

### **Device Marking:**

Device P/N	Marking	Pin Diagram	Equivalent Circuit Diagram
MM3ZxxxCWF	See below table		

**Electrical Characteristics** @ T<sub>A</sub> = 25°C unless otherwise specified

Symbol	Parameter	
Vz	Reverse Zener Voltage @ IzT	
Izt	Reverse Current	
Z <sub>ZT</sub>	Maximum Zener Impedance @ Izt	
lzк	Reverse Current	Vz VR
Zzĸ	Maximum Zener Impedance @ Izĸ	$ = = =  _{\substack{R \\  _{ZI}}} \vee_{F} $
IR	Reverse Leakage Current @ VR	
VR	Reverse Voltage	
lF	Forward Current	
VF	Forward Voltage @ I <sub>F</sub>	

Notes:

1. EU Directive 2002/95/EC (RoHS), 2011/65/EU (RoHS 2) & 2015/863/EU (RoHS 3) compliant. All applicable RoHS exemptions applied.

See https://www.diodes.com/quality/lead-free/ for more information about Diodes Incorporated's definitions of Halogen- and Antimony-free, "Green" and Lead-free.
 Halogen- and Antimony-free "Green" products are defined as those which contain <900ppm bromine, <900ppm chlorine (<1500ppm total Br + Cl) and <1000ppm antimony compounds.</li>



### LITE-ON SEMICONDUCTOR

# **Electrical Characteristics** @ $T_A = 25^{\circ}C$ unless otherwise specified

	Device	Zener Voltage			Maximum Zener Impedance			Maximum Reverse Current		
Device	Marking	Vz @ Іzт		lzт	Zzt @ Izt	Ι <sub>zκ</sub>	<b>Z</b> zк @ Izк	Ir @ Vr		
		Min (V)	Nom (V)	Max (V)	mA	Ω	mA	Ω	uA	v
MM3Z2V4CWF	Z0	2.28	2.4	2.52	5	100	1	564	45	1
MM3Z2V7CWF	Z1	2.57	2.7	2.84	5	100	1	564	18	1
MM3Z3V0CWF	Z2	2.85	3.0	3.15	5	100	1	564	9	1
MM3Z3V3CWF	Z3	3.14	3.3	3.47	5	95	1	564	4.5	1
MM3Z3V6CWF	Z4	3.42	3.6	3.78	5	90	1	564	4.5	1
MM3Z3V9CWF	Z5	3.71	3.9	4.10	5	90	1	564	2.7	1
MM3Z4V3CWF	Z6	4.09	4.3	4.52	5	90	1	564	2.7	1
MM3Z4V7CWF	Z7	4.47	4.7	4.94	5	80	1	470	2.7	2
MM3Z5V1CWF	Z8	4.85	5.1	5.36	5	60	1	451	1.8	2
MM3Z5V6CWF	Z9	5.32	5.6	5.88	5	40	1	376	0.9	2
MM3Z6V2CWF	ZA	5.89	6.2	6.51	5	10	1	141	2.7	4
MM3Z6V8CWF	ZB	6.46	6.8	7.14	5	15	1	75	1.8	4
MM3Z7V5CWF	ZC	7.11	7.5	7.86	5	15	1	75	0.9	5
MM3Z8V2CWF	ZD	7.79	8.2	8.61	5	15	1	75	0.63	5
MM3Z9V1CWF	ZE	8.65	9.1	9.56	5	15	1	94	0.45	6
MM3Z10VCWF	ZF	9.50	10	10.50	5	20	1	141	0.18	7
MM3Z11VCWF	ZG	10.45	11	11.55	5	20	1	141	0.09	8
MM3Z12VCWF	ZH	11.40	12	12.60	5	25	1	141	0.09	8
MM3Z13VCWF	ZJ	12.35	13	13.65	5	30	1	160	0.09	8
MM3Z15VCWF	ZK	14.25	15	15.75	5	30	1	188	0.045	10.5
MM3Z16VCWF	ZL	15.20	16	16.80	5	40	1	188	0.045	11.2
MM3Z18VCWF	ZM	17.10	18	18.90	5	45	1	212	0.045	12.6
MM3Z20VCWF	ZN	19.00	20	21.00	5	55	1	212	0.045	14.0
MM3Z22VCWF	ZP	20.90	22	23.10	5	55	1	235	0.045	15.4
MM3Z24VCWF	ZR	22.80	24	25.20	5	70	1	235	0.045	16.8
MM3Z27VCWF	ZS	25.65	27	28.35	2	80	0.5	282	0.045	18.9
MM3Z30VCWF	ZT	28.50	30	31.50	2	80	0.5	282	0.045	21.0
MM3Z33VCWF	ZU	31.35	33	34.65	2	80	0.5	306	0.045	23.0
MM3Z36VCWF	ZV	34.20	36	37.80	2	90	0.5	329	0.045	25.2
MM3Z39VCWF	ZW	37.05	39	40.95	2	130	0.5	329	0.045	27.3
MM3Z43VCWF	ZX	40.85	43	45.15	2	150	0.5	353	0.045	30.1
MM3Z47VCWF	ZY	44.65	47	49.35	2	170	0.5	353	0.045	33.0
MM3Z51VCWF	Z-	48.45	51	53.55	2	180	0.5	376	0.045	35.7
MM3Z56VCWF	Z=	53.20	56	58.80	2	200	0.5	400	0.045	39.2
MM3Z62VCWF	Z≡	58.90	62	65.10	2	215	0.5	423	0.045	43.4
MM3Z68VCWF	Z>	64.60	68	71.40	2	240	0.5	447	0.045	47.6
MM3Z75VCWF	Z<	71.25	75	78.75	2	255	0.5	470	0.045	52.5

V<sub>F</sub> Forward Voltage = 1V Maximum @ I<sub>F</sub> = 10mA for all types.

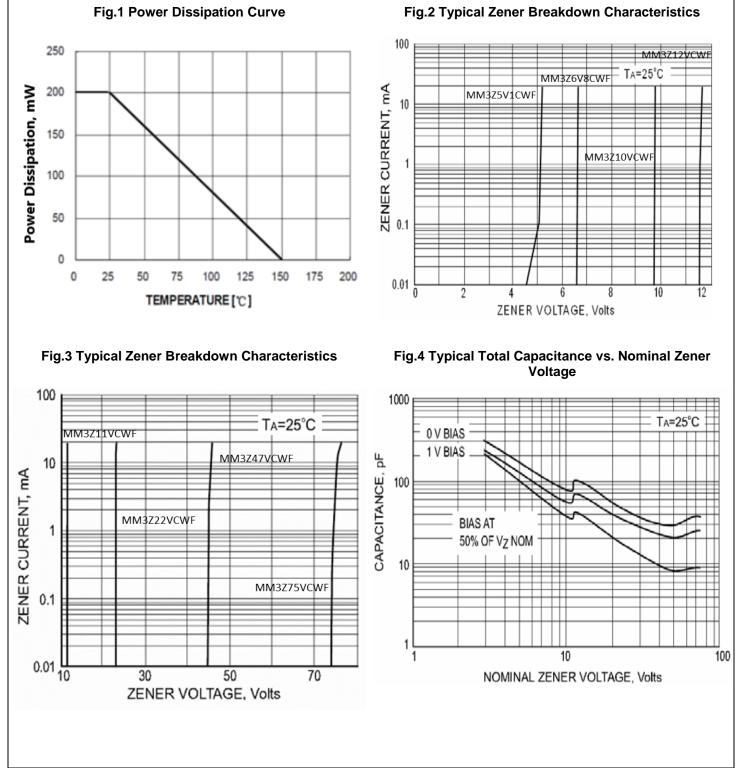
#### Notes:

4. The Zener Voltage  $\left(V_{Z}\right)$  is tested under pulse condition of 10ms.

5. The device numbers listed have a standard tolerance on the nominal Zener voltage of  $\pm 5\%$ .

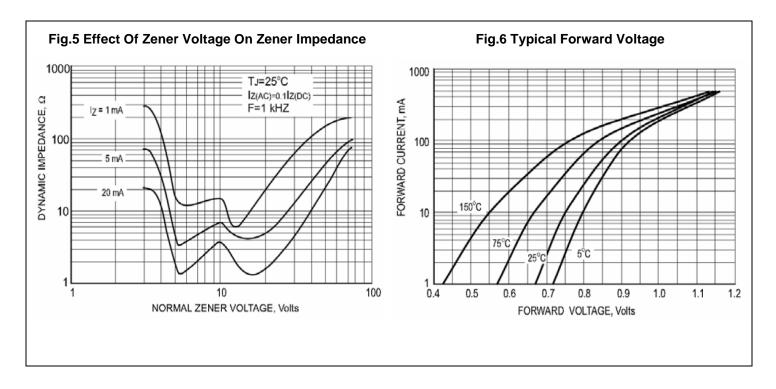


### Typical Characteristics MM3Z2V4CWF-MM3Z75VCWF





### LITE-ON SEMICONDUCTOR



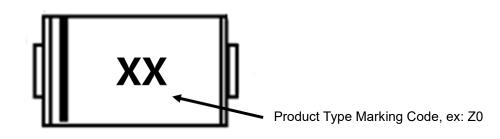


### LITE-ON SEMICONDUCTOR

# **Ordering Information:**

Dort Number	Deekege	Pac	Packing			
Part Number	Package	Qty.	Carrier			
MM3Z2V4CWF	SOD-323F	3000pcs	Tape & Reel			
MM3Z2V7CWF	SOD-323F	3000pcs	Tape & Reel			
MM3Z3V0CWF	SOD-323F	3000pcs	Tape & Reel			
MM3Z3V3CWF	SOD-323F	3000pcs	Tape & Reel			
MM3Z3V6CWF	SOD-323F	3000pcs	Tape & Reel			
MM3Z3V9CWF	SOD-323F	3000pcs	Tape & Reel			
MM3Z4V3CWF	SOD-323F	3000pcs	Tape & Reel			
MM3Z4V7CWF	SOD-323F	3000pcs	Tape & Reel			
MM3Z5V1CWF	SOD-323F	3000pcs	Tape & Reel			
MM3Z5V6CWF	SOD-323F	3000pcs	Tape & Reel			
MM3Z6V2CWF	SOD-323F	3000pcs	Tape & Reel			
MM3Z6V8CWF	SOD-323F	3000pcs	Tape & Reel			
MM3Z7V5CWF	SOD-323F	3000pcs	Tape & Reel			
MM3Z8V2CWF	SOD-323F	3000pcs	Tape & Reel			
MM3Z9V1CWF	SOD-323F	3000pcs	Tape & Reel			
MM3Z10VCWF	SOD-323F	3000pcs	Tape & Reel			
MM3Z11VCWF	SOD-323F	3000pcs	Tape & Reel			
MM3Z12VCWF	SOD-323F	3000pcs	Tape & Reel			
MM3Z13VCWF	SOD-323F	3000pcs	Tape & Reel			
MM3Z15VCWF	SOD-323F	3000pcs	Tape & Reel			
MM3Z16VCWF	SOD-323F	3000pcs	Tape & Reel			
MM3Z18VCWF	SOD-323F	3000pcs	Tape & Reel			
MM3Z20VCWF	SOD-323F	3000pcs	Tape & Reel			
MM3Z22VCWF	SOD-323F	3000pcs	Tape & Reel			
MM3Z24VCWF	SOD-323F	3000pcs	Tape & Reel			
MM3Z27VCWF	SOD-323F	3000pcs	Tape & Reel			
MM3Z30VCWF	SOD-323F	3000pcs	Tape & Reel			
MM3Z33VCWF	SOD-323F	3000pcs	Tape & Reel			
MM3Z36VCWF	SOD-323F	3000pcs	Tape & Reel			
MM3Z39VCWF	SOD-323F	3000pcs	Tape & Reel			
MM3Z43VCWF	SOD-323F	3000pcs	Tape & Reel			
MM3Z47VCWF	SOD-323F	3000pcs	Tape & Reel			
MM3Z51VCWF	SOD-323F	3000pcs	Tape & Reel			
MM3Z56VCWF	SOD-323F	3000pcs	Tape & Reel			
MM3Z62VCWF	SOD-323F	3000pcs	Tape & Reel			
MM3Z68VCWF	SOD-323F	3000pcs	Tape & Reel			
MM3Z75VCWF	SOD-323F	3000pcs	Tape & Reel			

# Marking Information:





#### IMPORTANT NOTICE

1. DIODES INCORPORATED (Diodes) AND ITS SUBSIDIARIES MAKE NO WARRANTY OF ANY KIND, EXPRESS OR IMPLIED, WITH REGARDS TO ANY INFORMATION CONTAINED IN THIS DOCUMENT, INCLUDING, BUT NOT LIMITED TO, THE IMPLIED WARRANTIES OF MERCHANTABILITY, FITNESS FOR A PARTICULAR PURPOSE OR NON-INFRINGEMENT OF THIRD PARTY INTELLECTUAL PROPERTY RIGHTS (AND THEIR EQUIVALENTS UNDER THE LAWS OF ANY JURISDICTION).

2. The Information contained herein is for informational purpose only and is provided only to illustrate the operation of Diodes' products described herein and application examples. Diodes does not assume any liability arising out of the application or use of this document or any product described herein. This document is intended for skilled and technically trained engineering customers and users who design with Diodes' products. Diodes' products may be used to facilitate safety-related applications; however, in all instances customers and users are responsible for (a) selecting the appropriate Diodes products for their applications, (b) evaluating the suitability of Diodes' products for their intended applications, (c) ensuring their applications, which incorporate Diodes' products, comply the applicable legal and regulatory requirements as well as safety and functional-safety related standards, and (d) ensuring they design with appropriate safeguards (including testing, validation, quality control techniques, redundancy, malfunction prevention, and appropriate treatment for aging degradation) to minimize the risks associated with their applications.

3. Diodes assumes no liability for any application-related information, support, assistance or feedback that may be provided by Diodes from time to time. Any customer or user of this document or products described herein will assume all risks and liabilities associated with such use, and will hold Diodes and all companies whose products are represented herein or on Diodes' websites, harmless against all damages and liabilities.

4. Products described herein may be covered by one or more United States, international or foreign patents and pending patent applications. Product names and markings noted herein may also be covered by one or more United States, international or foreign trademarks and trademark applications. Diodes does not convey any license under any of its intellectual property rights or the rights of any third parties (including third parties whose products and services may be described in this document or on Diodes' website) under this document.

5. Diodes' products provided subject to Diodes' Standard Terms and Conditions of Sale are (https://www.diodes.com/about/company/terms-and-conditions/terms-and-conditions-of-sales/) or other applicable terms. This document does not alter or expand the applicable warranties provided by Diodes. Diodes does not warrant or accept any liability whatsoever in respect of any products purchased through unauthorized sales channel.

6. Diodes' products and technology may not be used for or incorporated into any products or systems whose manufacture, use or sale is prohibited under any applicable laws and regulations. Should customers or users use Diodes' products in contravention of any applicable laws or regulations, or for any unintended or unauthorized application, customers and users will (a) be solely responsible for any damages, losses or penalties arising in connection therewith or as a result thereof, and (b) indemnify and hold Diodes and its representatives and agents harmless against any and all claims, damages, expenses, and attorney fees arising out of, directly or indirectly, any claim relating to any noncompliance with the applicable laws and regulations, as well as any unintended or unauthorized application.

7. While efforts have been made to ensure the information contained in this document is accurate, complete and current, it may contain technical inaccuracies, omissions and typographical errors. Diodes does not warrant that information contained in this document is error-free and Diodes is under no obligation to update or otherwise correct this information. Notwithstanding the foregoing, Diodes reserves the right to make modifications, enhancements, improvements, corrections or other changes without further notice to this document and any product described herein. This document is written in English but may be translated into multiple languages for reference. Only the English version of this document is the final and determinative format released by Diodes.

8. Any unauthorized copying, modification, distribution, transmission, display or other use of this document (or any portion hereof) is prohibited. Diodes assumes no responsibility for any losses incurred by the customers or users or any third parties arising from any such unauthorized use.

9. This Notice may be periodically updated with the most recent version available at <a href="https://www.diodes.com/about/company/terms-and-conditions/important-notice">https://www.diodes.com/about/company/terms-and-conditions/important-notice</a>

DIODES is a trademark of Diodes Incorporated in the United States and other countries. The Diodes logo is a registered trademark of Diodes Incorporated in the United States and other countries. © 2022 Diodes Incorporated. All Rights Reserved.

#### www.diodes.com