

LTTH1506DF

HYPER-FAST GLASS PASSIVATED RECTIFIER

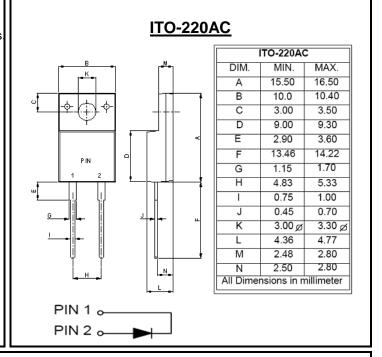
REVERSE VOLTAGE – 600Volts FORWARD CURRENT – 15 Ampere

FEATURES

- Specially suited for critical mode Power Factor Corrections
- · High reliability and efficiency
- ITO-220AC
 - Lead-Free Finish; RoHS Compliant (Notes 1 & 2)
- Available in "Green" Package: ITO-220AC
 Lead-Free Finish; RoHS Compliant (Notes 1 & 2)
 Halogen and Antimony Free. "Green" Device (Note 3)

MECHANICAL DATA

- Package: ITO-220AC
- Package Material: Plastic material, UL flammability classification 94V-0
- Moisture Sensitivity: Level 1 per J-STD-020
- · Terminals: Lead Free Plating
- Polarity indicator: As marked on the body
- Weight: 0.06 ounces, 1.70 grams (Approximate)
- Component in accordance to RoHs 2002/95/EC
- Maximum mounting torque = 0.5 N.m (5.1 Kgf.cm)



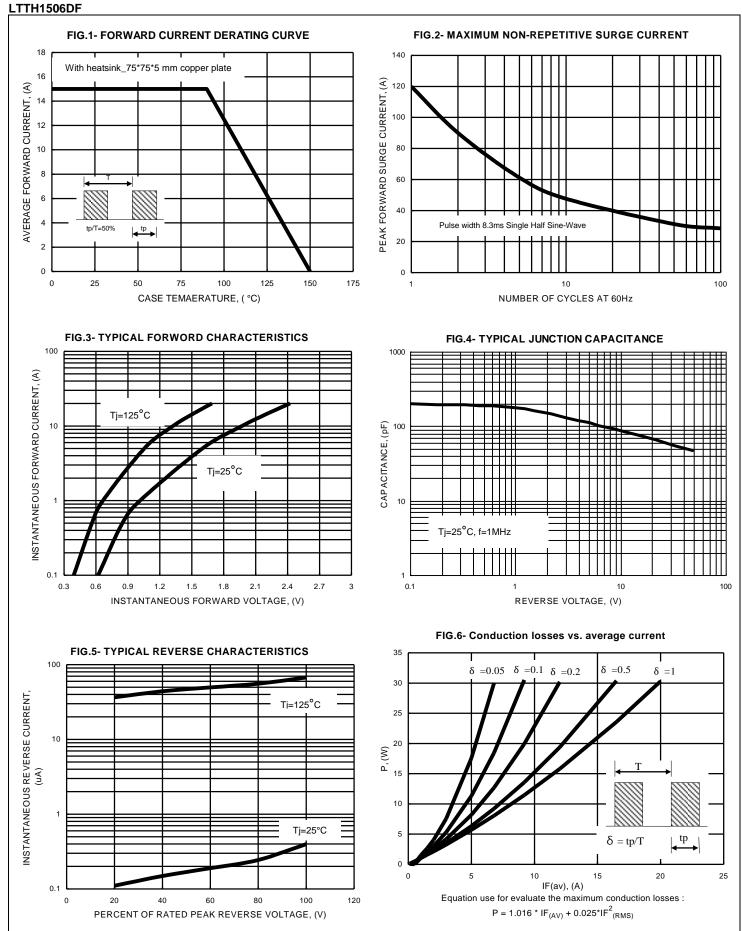
MAXIMUM RATINGS AND ELECTRICAL CHARACTERISTICS

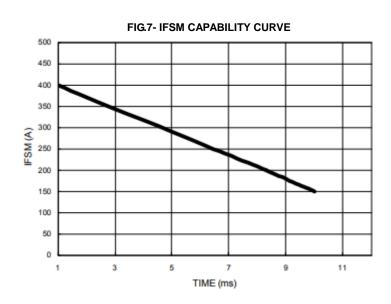
Ratings at 25°C ambient temperature unless otherwise specified.

PAR	AMETER		SYMBOL		LTTH1506DF		UNIT
Device marking code			Note		LTTH1506DF		
Maximum Repetitive Peak Reverse Voltage			VRRM	600			V
Average Rectified Output Cur	verage Rectified Output Current @δ =0.5 See Fig.1			15			Α
Peak Forward Surge Current 8.3ms single half sine-wave			IFSM	120			Α
Storage temperature range			T _{STG}	-55 to +150			°C
Operating junction temperature range		TJ	-55 to +150			°C	
PARAMETER	TEST CO	ONDITIONS	SYMBOL	Min.	Тур.	Max.	UNIT
Breakdown voltage	IR=60uA	Tj=25°C	VB	600			V
Forward Voltage (4)	IF=15A	Tj=25°C Tj=125°C	VF		2.25 1.60	2.90 1.80	V
Leakage Current	VR=600V	Tj=25°C Tj=125°C Tj=150°C	I _R		0.5 70 300	60 800 2400	uA
Reverse recovery time	IF= 0.5A Irr= 0.25A IR =1.0A	Tj=25°C	t _{rr}		26	30	ns
THERMAL CHARACTERISTIC		SYMBOL		Typical			
Typical thermal resistance_Junction to Case		R⊝JC	3.0			°C/W	
Typical thermal resistance_Junction to Lead			R⊝JL	3.0			°C/W

Note:

- 1. EU Directive 2002/95/EC (RoHS), 2011/65/EU (RoHS 2) & 2015/863/EU (RoHS 3) compliant. All applicable RoHS exemptions applied.
- 2. See https://www.diodes.com/quality/lead-free/ for more information about Diodes incorporated's definitions of Halogen- and Antimony-free, "Green" and Lead-free.
- 3. Halogen- and Antimony-free "Green" products are defined as those which contain <900ppm bromine, <900ppm chlorine (<1500ppm total Br + Cl) and <1000ppm antimony compounds.
- 4. 300us pulse width, 2% duty cycle.
- 5. Thermal resistance test performed in accordance with JESD-51. ROJL is measured at the PIN 2, ROJC is measured at the top center of body.





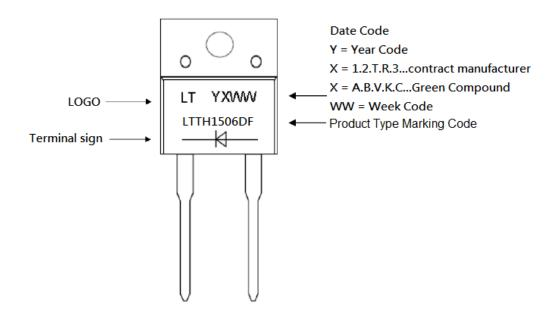


Ordering Information:



Part N	umber	Package	Packing		
Lead Free	Green	1 ackage	Qty.	Carrier	
NA	LTTH1506DF_HF	ITO-220AC	50pcs	Tube	
LTTH1506DF	NA	ITO-220AC	50pcs	Tube	

Marking Information:





IMPORTANT NOTICE

- 1. DIODES INCORPORATED (Diodes) AND ITS SUBSIDIARIES MAKE NO WARRANTY OF ANY KIND, EXPRESS OR IMPLIED, WITH REGARDS TO ANY INFORMATION CONTAINED IN THIS DOCUMENT, INCLUDING, BUT NOT LIMITED TO, THE IMPLIED WARRANTIES OF MERCHANTABILITY, FITNESS FOR A PARTICULAR PURPOSE OR NON-INFRINGEMENT OF THIRD PARTY INTELLECTUAL PROPERTY RIGHTS (AND THEIR EQUIVALENTS UNDER THE LAWS OF ANY JURISDICTION).
- 2. The Information contained herein is for informational purpose only and is provided only to illustrate the operation of Diodes' products described herein and application examples. Diodes does not assume any liability arising out of the application or use of this document or any product described herein. This document is intended for skilled and technically trained engineering customers and users who design with Diodes' products. Diodes' products may be used to facilitate safety-related applications; however, in all instances customers and users are responsible for (a) selecting the appropriate Diodes products for their applications, (b) evaluating the suitability of Diodes' products for their intended applications, (c) ensuring their applications, which incorporate Diodes' products, comply the applicable legal and regulatory requirements as well as safety and functional-safety related standards, and (d) ensuring they design with appropriate safeguards (including testing, validation, quality control techniques, redundancy, malfunction prevention, and appropriate treatment for aging degradation) to minimize the risks associated with their applications.
- 3. Diodes assumes no liability for any application-related information, support, assistance or feedback that may be provided by Diodes from time to time. Any customer or user of this document or products described herein will assume all risks and liabilities associated with such use, and will hold Diodes and all companies whose products are represented herein or on Diodes' websites, harmless against all damages and liabilities.
- 4. Products described herein may be covered by one or more United States, international or foreign patents and pending patent applications. Product names and markings noted herein may also be covered by one or more United States, international or foreign trademarks and trademark applications. Diodes does not convey any license under any of its intellectual property rights or the rights of any third parties (including third parties whose products and services may be described in this document or on Diodes' website) under this document.
- 5. Diodes' products are provided subject to Diodes' Standard Terms and Conditions of Sale (https://www.diodes.com/about/company/terms-and-conditions/terms-and-conditions/terms-and-conditions-of-sales/) or other applicable terms. This document does not alter or expand the applicable warranties provided by Diodes. Diodes does not warrant or accept any liability whatsoever in respect of any products purchased through unauthorized sales channel.
- 6. Diodes' products and technology may not be used for or incorporated into any products or systems whose manufacture, use or sale is prohibited under any applicable laws and regulations. Should customers or users use Diodes' products in contravention of any applicable laws or regulations, or for any unintended or unauthorized application, customers and users will (a) be solely responsible for any damages, losses or penalties arising in connection therewith or as a result thereof, and (b) indemnify and hold Diodes and its representatives and agents harmless against any and all claims, damages, expenses, and attorney fees arising out of, directly or indirectly, any claim relating to any noncompliance with the applicable laws and regulations, as well as any unintended or unauthorized application.
- 7. While efforts have been made to ensure the information contained in this document is accurate, complete and current, it may contain technical inaccuracies, omissions and typographical errors. Diodes does not warrant that information contained in this document is error-free and Diodes is under no obligation to update or otherwise correct this information. Notwithstanding the foregoing, Diodes reserves the right to make modifications, enhancements, improvements, corrections or other changes without further notice to this document and any product described herein. This document is written in English but may be translated into multiple languages for reference. Only the English version of this document is the final and determinative format released by Diodes.
- 8. Any unauthorized copying, modification, distribution, transmission, display or other use of this document (or any portion hereof) is prohibited. Diodes assumes no responsibility for any losses incurred by the customers or users or any third parties arising from any such unauthorized use.
- 9. This Notice may be periodically updated with the most recent version available at https://www.diodes.com/about/company/terms-and-conditions/important notice

The Diodes logo is a registered trademark of Diodes Incorporated in the United States and other countries. All other trademarks are the property of their respective owners.

© 2023 Diodes Incorporated. All Rights Reserved.

www.diodes.com

March 2023