



4 CHANNELS BIDIRECTIONAL TVS

Product Summary

V _{BR} (Min)	IPP (Max)	Ст (Тур)
3.8V	11A	9.5pF

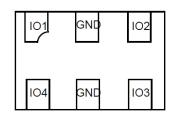
Description

This new generation TVS is designed to protect sensitive electronics from the damage due to ESD and surge. The combination of small size and high ESD surge capability makes it ideal for use in portable applications such as cellular phones, digital cameras, and MP3 players.

Applications

- Cellular handsets
- Portable electronics
- Computers and peripheral

X1-DFN1308-6 (Type A)



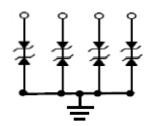
Backside View

Features

- Four Channels of ESD and Surge Protection
- Provides ESD Protection per IEC 61000-4-2 Standard: Air ±30kV, Contact ±30kV
- Provides Surge and Lightning Protection per IEC 61000-4-5 Standard: IPP Max 11A
- Totally Lead-Free & Fully RoHS Compliant (Notes 1 & 2)
- Halogen and Antimony Free. "Green" Device (Note 3)
- For automotive applications requiring specific change control (i.e. parts qualified to AEC-Q100/101/104/200, PPAP capable, and manufactured in IATF 16949 certified facilities), please contact us or your local Diodes representative.
 https://www.diodes.com/quality/product-definitions/

Mechanical Data

- Package: X1-DFN1308-6
- Package Material: Molded Plastic, "Green" Molding Compound.
 UL Flammability Classification Rating 94V-0
- Moisture Sensitivity: Level 1 per J-STD-020
- Terminals: NiPdAu over Copper Leadframe. Solderable per MIL-STD-202, Method 208 (24)
- Weight: 0.004 grams (Approximate)



Device Schematic

Ordering Information (Note 4)

Part Number	Package	Marking	Reel Size	Tape Width	Packing	
Fait Number	Fackage	Walking	(inches)	(mm)	Qty.	Carrier
D3V3L4BS4LP1308-7	X1-DFN1308-6 (Type A)	QZ4	7	8	10,000	Tape & Reel

Notes:

- 1. No purposely added lead. Fully EU Directive 2002/95/EC (RoHS), 2011/65/EU (RoHS 2) & 2015/863/EU (RoHS 3) compliant.
- 2. See https://www.diodes.com/quality/lead-free/ for more information about Diodes Incorporated's definitions of Halogen- and Antimony-free, "Green" and Lead-free.
- 3. Halogen- and Antimony-free "Green" products are defined as those which contain <900ppm bromine, <900ppm chlorine (<1500ppm total Br + Cl) and <1000ppm antimony compounds
- $4. For packaging details, go to our website at \ https://www.diodes.com/design/support/packaging/diodes-packaging/.$

Marking Information

X1-DFN1308-6 (Type A)



QZ4 = Product Type Marking Code YM = Date Code Marking Y = Year (ex: J = 2022) M = Month (ex: N = November)

Date Code Key

Year	2022	2023	2024	2025	2026	2027	2028	2029	2030	2031	2032	2033
Code	J	K	L	М	N	0	Р	R	S	T	U	V
Month	Jan	Feb	Mar	Apr	May	Jun	Jul	Aug	Sep	Oct	Nov	Dec



Maximum Ratings (@TA = +25°C, unless otherwise specified.)

Characteristic	Symbol	Value	Unit	Conditions
Peak Pulse Current	IPP	11	Α	8/20µs (Note 7)
ESD Protection — Contact Discharge	V _{ESD_} CONTACT	±30	kV	IEC 61000-4-2 Standard
ESD Protection — Air Discharge	Vesd_air	±30	kV	IEC 61000-4-2 Standard

Thermal Characteristics

Characteristic	Symbol	Value	Unit
Package Power Dissipation (Note 5)	P_{D}	250	mW
Thermal Resistance, Junction to Ambient (Note 5)	R _{OJA}	500	°C/W
Operating and Storage Temperature Range	T _J , T _{STG}	-55 to +150	°C

Electrical Characteristics (@T_A = +25°C, unless otherwise specified.)

Characteristic	Symbol	Min	Тур	Max	Unit	Test Conditions
Reverse Working Voltage	V_{RWM}	_	_	3.3	V	_
Reverse Current (Note 6)	IR	_	_	0.5	μA	V _R = V _{RWM}
Reverse Breakdown Voltage	V_{BR}	3.8	_	6.8	V	I _R = 1mA
		_	4.8	6	.,	$I_{PP} = 1A$, $t_P = 8/20 \mu s$
Reverse Clamping Voltage (Note 7)	VcL	_	9.0	10.5	V	$I_{PP} = 11A$, $t_P = 8/20 \mu s$
ECD Classics Valtage (Nets C)		_	5.0	_		I _{TLP} = 4A, t _P = 100ns
ESD Clamping Voltage (Note 8)	Vc	_	6.5	_	V	ITLP = 16A, tP = 100ns
Dynamic Resistance	RDYN	_	0.16	_	Ω	TLP, t _P = 100ns
Capacitance	Ст	_	9.5	11	pF	V _R = 0V, f = 1MHz

Notes:

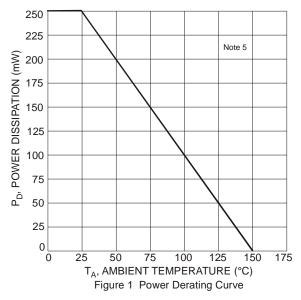
^{5.} Device mounted on FR-4 PCB pad layout (2oz copper) as shown on Diodes Incorporated's suggested pad layout, which can be found on our website at http://www.diodes.com/package-outlines.html.

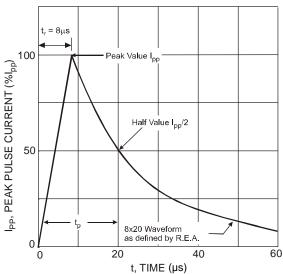
^{6.} Short duration pulse test used to minimize self-heating effect.

^{7.} Clamping voltage value is based on an 8x20µs peak pulse current (IPP) waveform.

^{8.} Transmission Line Pulse Test (TLP) settings: t_P = 100ns, t_R = 1ns, l_{TLP} and V_{TLP} averaging window is from 70ns to 90ns.







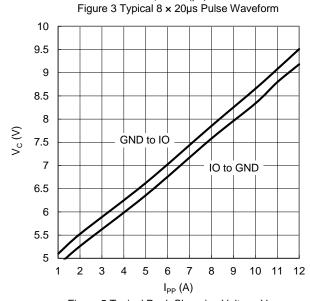
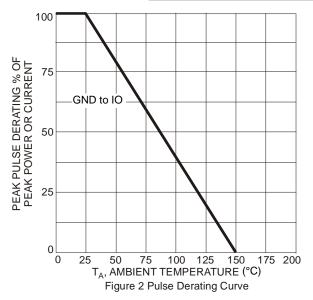
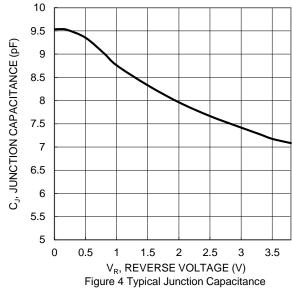
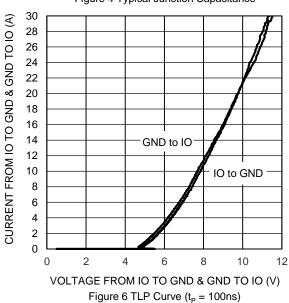


Figure 5 Typical Peak Clamping Voltage $V_{\rm C}$ vs. Peak Pulse Current $I_{\rm PP}$







5. Device mounted on FR-4 PCB pad layout (2oz copper) as shown on Diodes Incorporated's suggested pad layout, which can be found on our website at http://www.diodes.com/package-outlines.html.

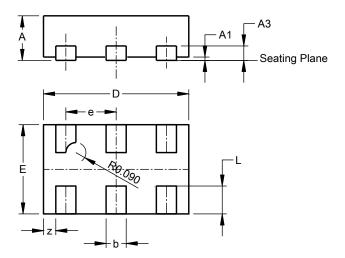
Note:



Package Outline Dimensions

Please see http://www.diodes.com/package-outlines.html for the latest version.

X1-DFN1308-6 (Type A)

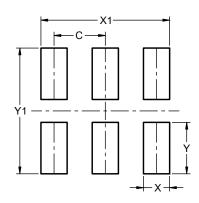


X1-DFN1308-6 (Type A)						
Dim	Min	Max	Тур			
Α	0.37	0.43	0.40			
A1	0.00	0.05	0.02			
A3		_	0.127			
b	0.13	0.23	0.18			
D	1.20	1.40	1.30			
Е	0.70	0.90	0.80			
е		1	0.45			
L	0.20	0.30	0.25			
Z		_	0.110			
All [Dimen	sions in	mm			

Suggested Pad Layout

Please see http://www.diodes.com/package-outlines.html for the latest version.

X1-DFN1308-6 (Type A)



Dimensions	Value (in mm)
С	0.450
Х	0.230
X1	1.130
Υ	0.450
Y1	1 100



IMPORTANT NOTICE

- 1. DIODES INCORPORATED (Diodes) AND ITS SUBSIDIARIES MAKE NO WARRANTY OF ANY KIND, EXPRESS OR IMPLIED, WITH REGARDS TO ANY INFORMATION CONTAINED IN THIS DOCUMENT, INCLUDING, BUT NOT LIMITED TO, THE IMPLIED WARRANTIES OF MERCHANTABILITY, FITNESS FOR A PARTICULAR PURPOSE OR NON-INFRINGEMENT OF THIRD PARTY INTELLECTUAL PROPERTY RIGHTS (AND THEIR EQUIVALENTS UNDER THE LAWS OF ANY JURISDICTION).
- 2. The Information contained herein is for informational purpose only and is provided only to illustrate the operation of Diodes' products described herein and application examples. Diodes does not assume any liability arising out of the application or use of this document or any product described herein. This document is intended for skilled and technically trained engineering customers and users who design with Diodes' products. Diodes' products may be used to facilitate safety-related applications; however, in all instances customers and users are responsible for (a) selecting the appropriate Diodes products for their applications, (b) evaluating the suitability of Diodes' products for their intended applications, (c) ensuring their applications, which incorporate Diodes' products, comply the applicable legal and regulatory requirements as well as safety and functional-safety related standards, and (d) ensuring they design with appropriate safeguards (including testing, validation, quality control techniques, redundancy, malfunction prevention, and appropriate treatment for aging degradation) to minimize the risks associated with their applications.
- 3. Diodes assumes no liability for any application-related information, support, assistance or feedback that may be provided by Diodes from time to time. Any customer or user of this document or products described herein will assume all risks and liabilities associated with such use, and will hold Diodes and all companies whose products are represented herein or on Diodes' websites, harmless against all damages and liabilities.
- 4. Products described herein may be covered by one or more United States, international or foreign patents and pending patent applications. Product names and markings noted herein may also be covered by one or more United States, international or foreign trademarks and trademark applications. Diodes does not convey any license under any of its intellectual property rights or the rights of any third parties (including third parties whose products and services may be described in this document or on Diodes' website) under this document.
- 5. Diodes' products are provided subject to Diodes' Standard Terms and Conditions of Sale (https://www.diodes.com/about/company/terms-and-conditions/terms-and-conditions-of-sales/) or other applicable terms. This document does not alter or expand the applicable warranties provided by Diodes. Diodes does not warrant or accept any liability whatsoever in respect of any products purchased through unauthorized sales channel.
- 6. Diodes' products and technology may not be used for or incorporated into any products or systems whose manufacture, use or sale is prohibited under any applicable laws and regulations. Should customers or users use Diodes' products in contravention of any applicable laws or regulations, or for any unintended or unauthorized application, customers and users will (a) be solely responsible for any damages, losses or penalties arising in connection therewith or as a result thereof, and (b) indemnify and hold Diodes and its representatives and agents harmless against any and all claims, damages, expenses, and attorney fees arising out of, directly or indirectly, any claim relating to any noncompliance with the applicable laws and regulations, as well as any unintended or unauthorized application.
- 7. While efforts have been made to ensure the information contained in this document is accurate, complete and current, it may contain technical inaccuracies, omissions and typographical errors. Diodes does not warrant that information contained in this document is error-free and Diodes is under no obligation to update or otherwise correct this information. Notwithstanding the foregoing, Diodes reserves the right to make modifications, enhancements, improvements, corrections or other changes without further notice to this document and any product described herein. This document is written in English but may be translated into multiple languages for reference. Only the English version of this document is the final and determinative format released by Diodes.
- 8. Any unauthorized copying, modification, distribution, transmission, display or other use of this document (or any portion hereof) is prohibited. Diodes assumes no responsibility for any losses incurred by the customers or users or any third parties arising from any such unauthorized use.
- 9. This Notice may be periodically updated with the most recent version available at https://www.diodes.com/about/company/terms-and-conditions/important-notice

DIODES is a trademark of Diodes Incorporated in the United States and other countries. The Diodes logo is a registered trademark of Diodes Incorporated in the United States and other countries. © 2022 Diodes Incorporated. All Rights Reserved.

www.diodes.com