

APSMBJ SERIES

SURFACE-MOUNT UNIDIRECTIONAL AND BIDIRECTIONAL TRANSIENT VOLTAGE SUPPRESSORS

REVERSE VOLTAGE - 6.8 to 82 Volts POWER DISSIPATION 600 Watts

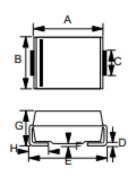
FEATURES

- · For surface-mounted applications
- Reliable low cost construction utilizing molded plastic technique
- Typical IR less than 1µA above 10V
- Fast response time: typically less than 1.0ns for Unidirection, less than 5.0ns for Bidirection, form 0 Volts to BV min
- · RoHS compliant
- AEC-Q101 qualified
- PPAP capable
- Automotive grade
- Totally Lead-Free & Fully RoHS Compliant (Notes 1 & 2)
- Halogen and Antimony Free. "Green" Device (Note 3)

MECHANICAL DATA

- · Package: Molded plastic
- Package Material: Molding compound, UL Flammability classification 94V-0, (No Br. Sb. Cl.) "Halogen-free"
- Polarity: Cathode band denotes unidirectional device; none cathode band denotes bidirectional device
- Moisture Sensitivity: Max Soldering Temperature +260°C for 30 secs as per JEDECJ-STD-020
- Terminals Finish: Matte Tin Plated Leads, Solderable per MIL-STD-202, Method 208 (3)
- Weight: 0.003 ounces, 0.093 gram (Approximate)

SMB



SMB				
DIM.	MIN.	MAX.		
Α	4.06	4.57		
В	3.30	3.94		
С	1.96	2.21		
D	0.15	0.31		
E	5.21	5.59		
F	0.05	0.20		
G	2.01	2.50		
Н	0.76	1.52		
All Dimensions in millimeter				

MAXIMUM RATINGS AND ELECTRICAL CHARACTERISTICS

Ratings at +25°C ambient temperature unless otherwise specified.

ABSOLUTE RATINGS

PARAMETER	SYMBOL	VALUE	UNIT
Peak Power Dissipation at $T_A = +25^{\circ}C$, $t_P = 1 \text{ms}$ (Note 4)	P _{PK}	600	W
Peak Forward Surge Current 8.3ms Single Half Sine Wave @T _J = +25°C (Note 5)	I _{FSM}	90	А
Steady State Power Dissipation with PCB	P _{M(AV)}	1.5	W
Maximum Instantaneous Forward Voltage at 16A (Notes 5, 6)	VF	2.5	V
Operating Temperature Range	TJ	-55 to +175	°C
Storage Temperature Range	T _{STG}	-55 to +175	°C

Notes

- 1. No purposely added lead. Fully EU Directive 2002/95/EC (RoHS), 2011/65/EU (RoHS 2) & 2015/863/EU (RoHS 3) compliant.
- 2. See https://www.diodes.com/quality/lead-free/ for more information about Diodes Incorporated's definitions of Halogen- and Antimony-free, "Green" and Lead-free.
- 3. Halogen- and Antimony-free "Green" products are defined as those which contain <900ppm bromine, <900ppm chlorine (<1500ppm total Br + Cl) and <1000ppm antimony compounds.
- 4. Non-repetitive current pulse, per fig. 5 and derated above $T_J = +25^{\circ}C$, per fig.1.
- 5. Only for unidirectional units.
- 6. VF max = 2.0V at IF = 16A 300µs square wave pulse.



ELECTRICAL CHARACTERISTICS

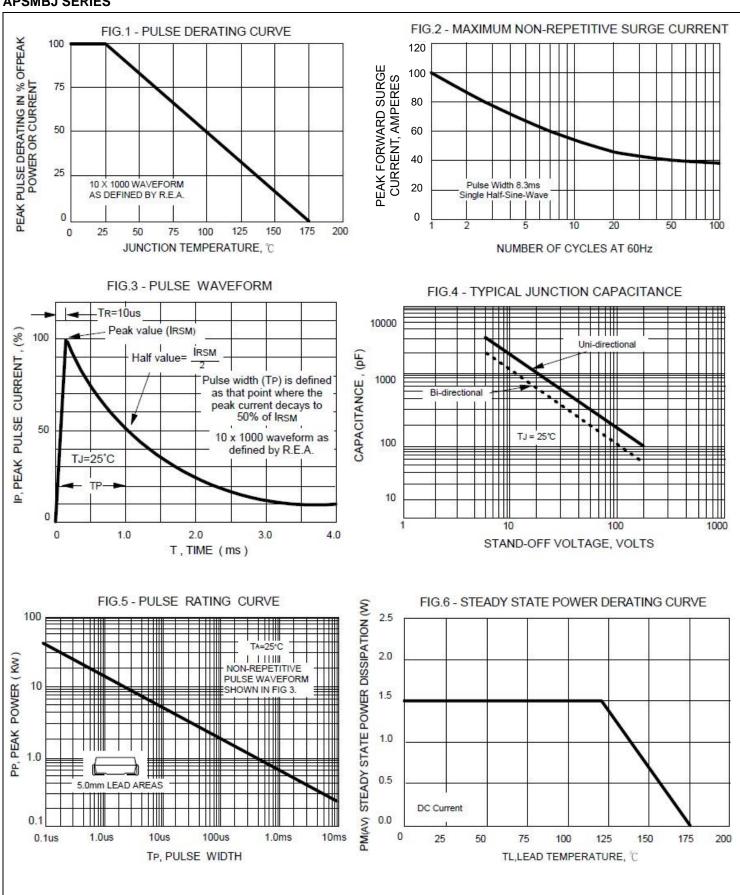
Device Unidirectional	Device Bidirectional		Marking ode	Reverse Standoff Voltage	ndoff Breakdown Voltage		Max. Clamping Voltage @IPP	Max. Peak Pulse Current	Max. Reverse Leakage @ VR	
		(UNI)	(BI)	VR (V)	Min.	Max.	@It (mA)	VC (V)	IPP (A)	IR (μA)
APSMBJ6.8A	APSMBJ6.8CA	A6V8A	A6V8C	5.8	6.45	7.13	10	10.5	57.1	1000
APSMBJ7.5A	APSMBJ7.5CA	A7V5A	A7V5C	6.4	7.13	7.88	10	11.3	53.1	500
APSMBJ8.2A	APSMBJ8.2CA	A8V2A	A8V2C	7.0	7.79	8.61	10	12.1	49.6	200
APSMBJ9.1A	APSMBJ9.1CA	A9V1A	A9V1C	7.8	8.65	9.56	1.0	13.4	44.8	50
APSMBJ10A	APSMBJ10CA	A10A	A10C	8.6	9.50	10.50	1.0	14.5	41.4	10
APSMBJ11A	APSMBJ11CA	A11A	A11C	9.4	10.5	11.6	1.0	15.6	38.5	5.0
APSMBJ12A	APSMBJ12CA	A12A	A12C	10.2	11.4	12.6	1.0	16.7	35.9	0.5
APSMBJ13A	APSMBJ13CA	A13A	A13C	11.1	12.4	13.7	1.0	18.2	33.0	0.5
APSMBJ15A	APSMBJ15CA	A15A	A15C	12.8	14.3	15.8	1.0	21.2	28.3	0.5
APSMBJ16A	APSMBJ16CA	A16A	A16C	13.6	15.2	16.8	1.0	22.5	26.7	0.5
APSMBJ18A	APSMBJ18CA	A18A	A18C	15.3	17.1	18.9	1.0	25.2	23.8	0.5
APSMBJ20A	APSMBJ20CA	A20A	A20C	17.1	19.0	21.0	1.0	27.7	21.7	0.5
APSMBJ22A	APSMBJ22CA	A22A	A22C	18.8	20.9	23.1	1.0	30.6	19.6	0.5
APSMBJ24A	APSMBJ24CA	A24A	A24C	20.5	22.8	25.2	1.0	33.2	18.1	0.5
APSMBJ27A	APSMBJ27CA	A27A	A27C	23.1	25.7	28.4	1.0	37.5	16.0	0.5
APSMBJ30A	APSMBJ30CA	A30A	A30C	25.6	28.5	31.5	1.0	41.4	14.5	0.5
APSMBJ33A	APSMBJ33CA	A33A	A33C	28.2	31.4	34.7	1.0	45.7	13.1	0.5
APSMBJ33A	APSMBJ33CAC	A33A	A33CC	28.2	31.4	34.7	1.0	45.7	13.1	0.5
APSMBJ36A	APSMBJ36CA	A36A	A36C	30.8	34.2	37.8	1.0	49.9	12.0	0.5
APSMBJ39A	APSMBJ39CA	A39A	A39C	33.3	37.1	41.0	1.0	53.9	11.1	0.5
APSMBJ43A	APSMBJ43CA	A43A	A43C	36.8	40.9	45.2	1.0	59.3	10.1	0.5
APSMBJ47A	APSMBJ47CA	A47A	A47C	40.2	44.7	49.4	1.0	64.8	9.3	0.5
APSMBJ51A	APSMBJ51CA	A51A	A51C	43.6	48.5	53.6	1.0	70.1	8.6	0.5
APSMBJ56A	APSMBJ56CA	A56A	A56C	47.8	53.2	58.8	1.0	77.0	7.8	0.5
APSMBJ62A	APSMBJ62CA	A62A	A62C	53.0	58.9	65.1	1.0	85.0	7.1	0.5
APSMBJ68A	APSMBJ68CA	A68A	A68C	58.1	64.6	71.4	1.0	92.0	6.5	0.5
APSMBJ75A	APSMBJ75CA	A75A	A75C	64.7	71.3	78.8	1.0	103.0	5.8	0.5
APSMBJ82A	APSMBJ82CA	A82A	A82C	70.1	77.9	86.1	1.0	113.0	5.3	0.5

Notes:

Suffix 'A' denotes 5% tolerance device.
 Add suffix 'C' or 'CA' after part number to specify Bidirectional devices.
 The IR limit is double for Bidirectional devices.
 APSMBJ33CA for special customer used.



RATING AND CHARACTERISTIC CURVES APSMBJ SERIES

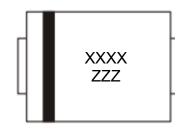




Ordering Information:

Dort Number	Dooksas	Packing		
Part Number	Package	Qty.	Carrier	
APSMBJ SERIES	SMB	3000pcs	Reel	

Marking Information:



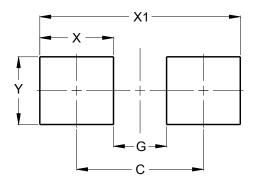
XXXX : Assembly Tracing Code ZZZ : Product Type Marking Code Bar Denotes Cathode Side

Packaging Information:

DEVICE	QTY./REEL	REEL DIA.	QTY./BOX	QTY./CARTON
	(PCS)	(INCH)	(PCS)	(PCS)
APSMBJXXA APSMBJXXCA	3000	13	6k	36k

Suggested Pad Layout:

SMB



Dimensions	Value (in mm)
С	4.30
G	1.80
Х	2.50
X1	6.80
Υ	2.30



IMPORTANT NOTICE

- 1. DIODES INCORPORATED (Diodes) AND ITS SUBSIDIARIES MAKE NO WARRANTY OF ANY KIND, EXPRESS OR IMPLIED, WITH REGARDS TO ANY INFORMATION CONTAINED IN THIS DOCUMENT, INCLUDING, BUT NOT LIMITED TO, THE IMPLIED WARRANTIES OF MERCHANTABILITY, FITNESS FOR A PARTICULAR PURPOSE OR NON-INFRINGEMENT OF THIRD PARTY INTELLECTUAL PROPERTY RIGHTS (AND THEIR EQUIVALENTS UNDER THE LAWS OF ANY JURISDICTION).
- 2. The Information contained herein is for informational purpose only and is provided only to illustrate the operation of Diodes' products described herein and application examples. Diodes does not assume any liability arising out of the application or use of this document or any product described herein. This document is intended for skilled and technically trained engineering customers and users who design with Diodes' products. Diodes' products may be used to facilitate safety-related applications; however, in all instances customers and users are responsible for (a) selecting the appropriate Diodes products for their applications, (b) evaluating the suitability of Diodes' products for their intended applications, (c) ensuring their applications, which incorporate Diodes' products, comply the applicable legal and regulatory requirements as well as safety and functional-safety related standards, and (d) ensuring they design with appropriate safeguards (including testing, validation, quality control techniques, redundancy, malfunction prevention, and appropriate treatment for aging degradation) to minimize the risks associated with their applications.
- 3. Diodes assumes no liability for any application-related information, support, assistance or feedback that may be provided by Diodes from time to time. Any customer or user of this document or products described herein will assume all risks and liabilities associated with such use, and will hold Diodes and all companies whose products are represented herein or on Diodes' websites, harmless against all damages and liabilities.
- 4. Products described herein may be covered by one or more United States, international or foreign patents and pending patent applications. Product names and markings noted herein may also be covered by one or more United States, international or foreign trademarks and trademark applications. Diodes does not convey any license under any of its intellectual property rights or the rights of any third parties (including third parties whose products and services may be described in this document or on Diodes' website) under this document.
- 5. Diodes' products are provided subject to Diodes' Standard Terms and Conditions of Sale (https://www.diodes.com/about/company/terms-and-conditions/terms-and-conditions-of-sales/) or other applicable terms. This document does not alter or expand the applicable warranties provided by Diodes. Diodes does not warrant or accept any liability whatsoever in respect of any products purchased through unauthorized sales channel.
- 6. Diodes' products and technology may not be used for or incorporated into any products or systems whose manufacture, use or sale is prohibited under any applicable laws and regulations. Should customers or users use Diodes' products in contravention of any applicable laws or regulations, or for any unintended or unauthorized application, customers and users will (a) be solely responsible for any damages, losses or penalties arising in connection therewith or as a result thereof, and (b) indemnify and hold Diodes and its representatives and agents harmless against any and all claims, damages, expenses, and attorney fees arising out of, directly or indirectly, any claim relating to any noncompliance with the applicable laws and regulations, as well as any unintended or unauthorized application.
- 7. While efforts have been made to ensure the information contained in this document is accurate, complete and current, it may contain technical inaccuracies, omissions and typographical errors. Diodes does not warrant that information contained in this document is error-free and Diodes is under no obligation to update or otherwise correct this information. Notwithstanding the foregoing, Diodes reserves the right to make modifications, enhancements, improvements, corrections or other changes without further notice to this document and any product described herein. This document is written in English but may be translated into multiple languages for reference. Only the English version of this document is the final and determinative format released by Diodes.
- 8. Any unauthorized copying, modification, distribution, transmission, display or other use of this document (or any portion hereof) is prohibited. Diodes assumes no responsibility for any losses incurred by the customers or users or any third parties arising from any such unauthorized use.
- 9. This Notice may be periodically updated with the most recent version available at https://www.diodes.com/about/company/terms-and-conditions/important-notice

The Diodes logo is a registered trademark of Diodes Incorporated in the United States and other countries. All other trademarks are the property of their respective owners.

© 2023 Diodes Incorporated. All Rights Reserved.

www.diodes.com