

### SURFACE MOUNT SCHOTTKY BARRIER DIODE ARRAYS

### **Features**

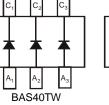
- Low Forward Voltage Drop
- Fast Switching
- Ultra-Small Surface Mount Package
- PN Junction Guard Ring for Transient and ESD Protection
- Totally Lead-Free & Fully RoHS Compliant (Notes 1 & 2)
- Halogen- and Antimony-Free. "Green" Device (Note 3)
- For automotive applications requiring specific change control (i.e. parts qualified to AEC-Q100/101/104/200, PPAP capable, and manufactured in IATF 16949 certified facilities), please <u>contact us</u> or your local Diodes representative. <u>https://www.diodes.com/quality/product-definitions/</u>

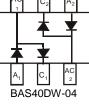
### **Mechanical Data**

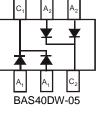
- Package: SOT363
- Package Material: Molded Plastic. UL Flammability Classification Rating 94V-0
- Moisture Sensitivity: Level 1 per J-STD-020
- Terminals: Finish Matte Tin Plated Leads, Solderable per MIL-STD-202, Method 208<sup>(2)</sup>
- Polarity: See Diagrams Below
- Weight: 0.006 grams (Approximate)

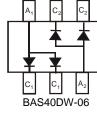


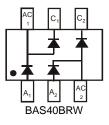
Top View











### Ordering Information (Note 4)

Part Number	Package	Packing		
Fait Number	Fackage	Qty.	Carrier	
BAS40TW-7-F	SOT363 (Standard)	3000	Tape & Reel	
BAS40DW-04-7-F	SOT363 (Standard)	3000	Tape & Reel	
BAS40DW-05-7-F	SOT363 (Standard)	3000	Tape & Reel	
BAS40DW-06-7-F	SOT363 (Standard)	3000	Tape & Reel	
BAS40BRW-7-F	SOT363 (Standard)	3000	Tape & Reel	

Notes: 1. No purposely added lead. Fully EU Directive 2002/95/EC (RoHS), 2011/65/EU (RoHS 2) & 2015/863/EU (RoHS 3) compliant. 2. See https://www.diodes.com/quality/lead-free/ for more information about Diodes Incorporated's definitions of Halogen- and Antimony-free, "Green" and Lead-free.

3. Halogen- and Antimony-free "Green" products are defined as those which contain <900ppm bromine, <900ppm chlorine (<1500ppm total Br + Cl) and <1000ppm antimony compounds.

4. For packaging details, go to our website at https://www.diodes.com/design/support/packaging/diodes-packaging/.



## **Marking Information**

Part Number	Marking Information				
BAS40TW-7-F BAS40BRW-7-F		Kxx = Product Type Marking Code K43 = BAS40TW K47 = BAS40BRW YM & $\overline{Y}M$ = Date Code Marking Y & $\overline{Y}$ = Year (ex: J = 2022) M = Month (ex: 9 = September)			
BAS40DW-04-7-F BAS40DW-05-7-F BAS40DW-06-7-F	Кхх ҮМ Кхх ҮМ МА ХХЯ Кхх <u>Ү</u> М <u>Кхх </u> ТМ <u>Кхх </u> ТМ <u>Кхх </u> ХМ <u>Кхх </u> ТМ <u>Кхх </u> ТМ <u>Кхх </u> ТМ <u>Кхх </u> ТМ	Kxx = Product Type Marking Code K44 = BAS40DW-04 K45 = BAS40DW-05 K46 = BAS40DW-06 YM & $\overline{Y}M$ = Date Code Marking Y & $\overline{Y}$ = Year (ex: J = 2022) M = Month (ex: 9 = September)			

#### Date Code Key

Year	2000		2022	2023	2024	2025	2026	2027	2028	2029	2030	2031
Code	М		J	K	L	М	Ν	0	Р	R	S	Т
Month	Jan	Feb	Mar	Apr	Мау	Jun	Jul	Aug	Sep	Oct	Nov	Dec

## Maximum Ratings (@T<sub>A</sub> = +25°C, unless otherwise specified.)

Characteristic	Symbol	Value	Unit
Peak Repetitive Reverse Voltage	Vrrm		
Working Peak Reverse Voltage	Vrwm	40	V
DC Blocking Voltage	VR		
RMS Reverse Voltage	V <sub>R(RMS)</sub>	28	V
Forward Continuous Current (Note 5)	lгм	200	mA
Non-Repetitive Peak Forward Surge Current @ t < 1.0s	IFSM	600	mA

# **Thermal Characteristics**

Characteristic	Symbol	Value	Unit
Power Dissipation (Note 5)	PD	200	mW
Thermal Resistance Junction to Ambient Air (Note 5)	R <sub>θJA</sub>	625	°C/W
Operating Temperature Range	TJ	-55 to +125	°C
Storage Temperature Range	Tstg	-65 to +125	°C

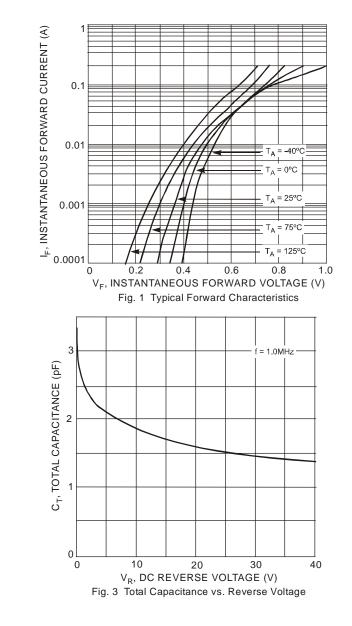
### Electrical Characteristics (@TA = +25°C, unless otherwise specified.)

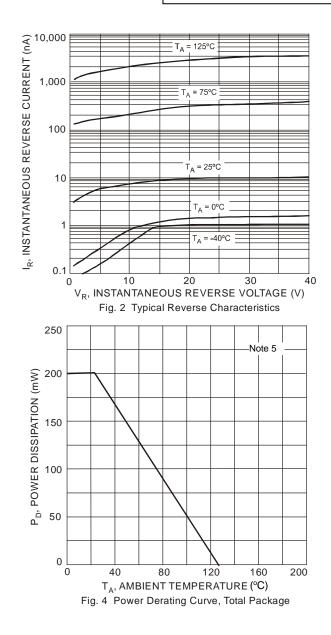
Characteristic	Symbol	Min	Max	Unit	Test Condition
Reverse Breakdown Voltage (Note 6)	V(BR)R	40	_	V	I <sub>R</sub> = 10μA
Forward Voltage			380	mV	I <sub>F</sub> = 1.0mA, t <sub>P</sub> < 300µs
Forward voltage	Vf		1000	mV	I <sub>F</sub> = 40mA, t <sub>P</sub> < 300µs
Reverse Current (Note 6)	I <sub>R</sub>	_	200	nA	V <sub>R</sub> = 30V
Total Capacitance	Ст	_	5.0	pF	V <sub>R</sub> = 0, f = 1.0MHz
Reverse Recovery Time	<b>1</b>		5.0		$I_{F} = I_{R} = 10 \text{mA},$
Reverse Recovery Time	trr		5.0	ns	$I_{RR} = 0.1 \text{ x} I_{R}, R_{L} = 100\Omega$

Notes: 5. Part mounted on FR-4 board with recommended pad layout, which can be found on our website at http://www.diodes.com/package-outlines.html. 6. Short duration pulse test used to minimize self-heating effect.



## BAS40TW /DW-04 /DW-05 /DW-06 /BRW

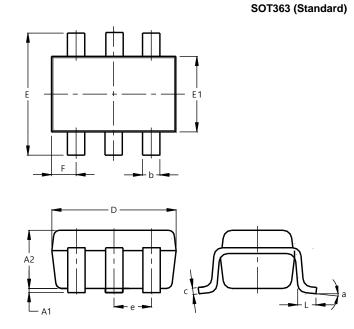






## **Package Outline Dimensions**

Please see http://www.diodes.com/package-outlines.html for the latest version.

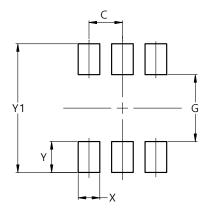


SOT363 (Standard)					
Dim	Min	Max	Тур		
A1	0.00	0.10	0.05		
A2	0.80	1.00	0.90		
b	0.10	0.35	0.225		
c	0.08	0.22	0.15		
D	1.80	2.20	2.00		
Е	2.00	2.45	2.225		
E1	1.15	1.35	1.25		
e	1		0.65		
F	0.25	0.45	0.35		
L	0.25	0.46	0.355		
а	0°	8°			
All I	Dimen	sions	in mm		

# Suggested Pad Layout

Please see http://www.diodes.com/package-outlines.html for the latest version.

#### SOT363 (Standard)



Dimensions	Value
Dimensions	(in mm)
С	0.650
G	1.300
Х	0.420
Y	0.600
Y1	2.500



#### IMPORTANT NOTICE

1. DIODES INCORPORATED (Diodes) AND ITS SUBSIDIARIES MAKE NO WARRANTY OF ANY KIND, EXPRESS OR IMPLIED, WITH REGARDS TO ANY INFORMATION CONTAINED IN THIS DOCUMENT, INCLUDING, BUT NOT LIMITED TO, THE IMPLIED WARRANTIES OF MERCHANTABILITY, FITNESS FOR A PARTICULAR PURPOSE OR NON-INFRINGEMENT OF THIRD PARTY INTELLECTUAL PROPERTY RIGHTS (AND THEIR EQUIVALENTS UNDER THE LAWS OF ANY JURISDICTION).

2. The Information contained herein is for informational purpose only and is provided only to illustrate the operation of Diodes' products described herein and application examples. Diodes does not assume any liability arising out of the application or use of this document or any product described herein. This document is intended for skilled and technically trained engineering customers and users who design with Diodes' products. Diodes' products may be used to facilitate safety-related applications; however, in all instances customers and users are responsible for (a) selecting the appropriate Diodes products for their applications, (b) evaluating the suitability of Diodes' products for their intended applications, (c) ensuring their applications, which incorporate Diodes' products, comply the applicable legal and regulatory requirements as well as safety and functional-safety related standards, and (d) ensuring they design with appropriate safeguards (including testing, validation, quality control techniques, redundancy, malfunction prevention, and appropriate treatment for aging degradation) to minimize the risks associated with their applications.

3. Diodes assumes no liability for any application-related information, support, assistance or feedback that may be provided by Diodes from time to time. Any customer or user of this document or products described herein will assume all risks and liabilities associated with such use, and will hold Diodes and all companies whose products are represented herein or on Diodes' websites, harmless against all damages and liabilities.

4. Products described herein may be covered by one or more United States, international or foreign patents and pending patent applications. Product names and markings noted herein may also be covered by one or more United States, international or foreign trademarks and trademark applications. Diodes does not convey any license under any of its intellectual property rights or the rights of any third parties (including third parties whose products and services may be described in this document or on Diodes' website) under this document.

5. Diodes' provided Diodes' Standard Terms and Conditions of Sale products are subject to (https://www.diodes.com/about/company/terms-and-conditions/terms-and-conditions-of-sales/) or other applicable terms. This document does not alter or expand the applicable warranties provided by Diodes. Diodes does not warrant or accept any liability whatsoever in respect of any products purchased through unauthorized sales channel.

6. Diodes' products and technology may not be used for or incorporated into any products or systems whose manufacture, use or sale is prohibited under any applicable laws and regulations. Should customers or users use Diodes' products in contravention of any applicable laws or regulations, or for any unintended or unauthorized application, customers and users will (a) be solely responsible for any damages, losses or penalties arising in connection therewith or as a result thereof, and (b) indemnify and hold Diodes and its representatives and agents harmless against any and all claims, damages, expenses, and attorney fees arising out of, directly or indirectly, any claim relating to any noncompliance with the applicable laws and regulations, as well as any unintended or unauthorized application.

7. While efforts have been made to ensure the information contained in this document is accurate, complete and current, it may contain technical inaccuracies, omissions and typographical errors. Diodes does not warrant that information contained in this document is error-free and Diodes is under no obligation to update or otherwise correct this information. Notwithstanding the foregoing, Diodes reserves the right to make modifications, enhancements, improvements, corrections or other changes without further notice to this document and any product described herein. This document is written in English but may be translated into multiple languages for reference. Only the English version of this document is the final and determinative format released by Diodes.

8. Any unauthorized copying, modification, distribution, transmission, display or other use of this document (or any portion hereof) is prohibited. Diodes assumes no responsibility for any losses incurred by the customers or users or any third parties arising from any such unauthorized use.

9. This Notice may be periodically updated with the most recent version available at <a href="https://www.diodes.com/about/company/terms-and-conditions/important-notice">https://www.diodes.com/about/company/terms-and-conditions/important-notice</a>

DIODES is a trademark of Diodes Incorporated in the United States and other countries. The Diodes logo is a registered trademark of Diodes Incorporated in the United States and other countries. © 2022 Diodes Incorporated. All Rights Reserved.

#### www.diodes.com